

Let's do this together!

If you're a First-Time Seller, you'll find everything you need to know —right here in this Guide—to help you turn your outgrown kid items into CA\$H.











First Things First: REGISTER

Save your spot by registering as a Consignor at the event(s) you prefer.





STEP #1 James





Kids Grow Fast!

Each child cycles through a wardrobe every 6 months. So, if you're feeling like you have lots of outgrown clothes in your home, you're not alone!

Plus, you can also sell items you likely have around your home. Here are some places to look for more to sell.

Check all over your home!

Bedrooms

clothing + shoes • lamps + rugs gliders + rockers boppies + monitors

diaper disposal systems

Closets sheets + towels • diapers + new supplies step stools pillows + blankets maternity wear **Playrooms** puzzles + games family DVDs dress up + costumes crafts + supplies instruments gaming systems **Bathrooms** bath toys + supplies newborn tubs ...and check the garage!

Have any of these hot-selling items?

Large toys

- exersaucers
- rockers
- play kitchen sets
- tool bench play sets

Furniture

- toddler beds
- dressers + bassinets
- changing tables

Feeding supplies

- new pacifiers
- dishes + lunch boxes
- sippy cups + boosters
- safety items

Outdoor toys

- bikes + trikes
- scooters + skates
- ride-on toys
- playhouses

STEP #2 Soft





Keep | Toss | Sell

It's okay to **KEEP** the items that you just aren't ready to part with yet. **TOSS** the items that are too well-loved (stains, missing pieces, or are not working).

SELL the items that meet these 4 C's:

CLEAN

The newer it looks, the better it sells. Check carefully for stains and holes in clothing. Clean all clothing and non-clothing items thoroughly.

CURRENT

Sell warm weather clothing and shoes at our Spring/Summer sale. Sell cold weather items at our Fall/Winter sale. Shoppers love current styles that are in fashion.

COMPLETE

Be sure all parts & pieces are present before you tag items. Shoppers want to open their items when they get home and find everything in working order.

COMPLIANT

Important Safety Guidelines apply to car seats, cribs, infant equipment & toys. All of the Recalls & Safety Standards are listed at **jbfsale.com** for you to check each of your items before you sell.



Safety Waivers Required for all Cribs & Car Seats

STEP #3





Shopper-Focused Pricing

Ask yourself, "What price would make me buy this item without hesitation...and brag about my bargain to my friends?"

Retail Price

JBF Clothing Price

Pricing Non-Clothing Items

S1-2

Toys Books

\$10

less than

Value Brands: Cherokee, Circo,

Baby Gear

Furniture

Faded Glory, Garanimals

Electronics

Strollers + Joggers **Sporting Goods**

60-80% off retail

Price a little higher for:

- new with tags
- hot selling
- like-new
- large toys

less than

\$20

S3-6 Standard Brands:

Carter's, Old Navy, Children's Place, Nike

Price a little lower for:

- infant clothing
- play clothes
- good condition
- maternity

more than

\$20

65-75% off retail

Boutique Brands:

Crewcuts, Mud Pie, Matilda Jane

Want to SELL **Even MORE?**

Choose to REDUCE, which allows your items to sell at 50% off during discount sale days



Bundle Items to Save TimeAs you are thinking about prices, consider creating sets or bundles. Put an outfit together, or a set of same-size onesies. Bundle 6 pair of socks together, or several superhero figures. Shoppers love it, and you only have to create one IBF tag!

STEP #3 SLCC



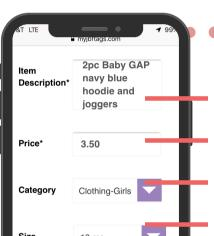


Where to Create Your Tags

Now that your items are inspected and bundled, it's time to log in to your IBF Profile and enter your tag data.

- 1.www.milwaukeecounty.jbfsale.com
- 2.login
- 3. click on TAGGING





Creating TagsInclude brand, colors, number of pieces included

You choose the price

Choose the category that fits best (leave blank if you can't decide)

Indicate size for clothing and shoes

A check mark here will allow your item to sell at 50% off on Half Price Day

A check mark here will allow your item to be donated if unsold

This feature is if you have more than one of the exact same item and want to create several tags at once



TIP! Talk-to-Text

If you are entering tags on your mobile device, use talk-to-text to go even faster.





Print Your Tags

Print tags on 8.5"x11" **white** cardstock. Tags print 9 per page.

STEP #4 Dela





Preparing Your Items & Attaching Tags

Now that your JBF tags are printed, cut them apart and sort them by gender, type and size to make this step go smoother.



Gather these supplies to make your prep faster:

- Plastic hangers · clear self-sealing bags (zip-loc) · ribbon/string
- zip-tiesclear tape & painter's tapeclear (saran) wrap
- scissors
 safety pins or tagging gun
 hole-punch

REMINDER: NO Wire Hangers. We allow plastic hangers which does include the ones you can get at say Old Navy.

TOYS & GEAR

Two Essentials:

- Tag is attached securely (won't fall off) &
- All pieces secured together (won't separate; tape bags closed)



















STEP #4 Press





CLOTHING

Hanging & Tagging Clothing

Put all clothing on plastic hangers. Socks, infant mittens & hats, as well as accessories iwill be hung at the sale. Attach JBF tag with safety pin or tagging gun.



Hanger Direction

Be sure the **PLASTIC** hanger hook opens to the left, like a question mark. Attach JBF tag to front of item.





Creating Outfits

It's okay to bundle items into sets. Secure pieces to plastc hanger using safety pins and then zip-tie hangers tightly together so outfit remains together as a set.



Tagging Gun

If you use a tagging gun to attach JBF tags, only puncture the garment tag or an inside seam so that you do not damage the fabric.

STEP #4 Defa-





Accessories

Use clear bags to bundle sets of socks, hair accessories, infant mittens and hats.
Display neatly so shopper can see well.
Place JBF tag inside and tape bag closed.



Hats

Simply attach JBF tag to hats using a safety pin or tagging gun. No need to use a bag.



Hanging Multiple Items on a Plastic Hanger

Multiple items—that are all the same size—can be hung on a single plastic hanger. Use a safety pin or tagging gun fastener (through a sturdy waistline) to attach pants/skirts to hangers.

STEP #5 DO COUNTENDS.



You did it!

Now that your items are tagged, you'll want to pack items **organized by type and size** so that your Drop Off process is easy and fast. Click here to sign up for a drop off time. https://www.eventbrite.com/e/seller-registration-jbf-milwaukee-county-fall-2022-tickets-392885670617

Seller Drop Off for JBF Milwaukee

THURSDAY | APRIL 13 4PM-7PM WI. STATE FAIR/EXPO CENTER ~ 8200 W. GREENFIELD AVE, WEST ALLIS, WI 53214



Plan for 60-minutes to drop off your items. Longer if you have 400 or more items to drop off. Drive to...Park...Enter...and **Check In**.!



Your first stop will be Clothing & Shoe Inspection. Leave your clothing & Shoes here while you place all of your non-clothing items where they belong on the sales floor. Then, return to pick up your clothing & shoes. You'll place your shoes on the table byt gender & size. Then hang your clothing in gender/size areas on the racks. **BY**

CONSIGNOR NUMBER. Example: B-023-YYY you will place them by the letter B.



For your Large Items, place them where the signs are.

That's It! You're Done!

Floor Map



Sometimes we have to move things around based on volume of items we receive.

During the Sale Greens.



Make time to SHOP

MAKE SURE YOU GET THE BEST DEALS FOR YOUR FAMILY!



Watch Your Consignor Check Grow

You can view your sold items! Log in to your JBF Profile, click on TAGGING, then choose REPORTS.



Share Free Tickets

Now is the time to tell everyone to shop! The more you share, the bigger your consignor check will grow. Be sure all the families in your life know about the resource of JBF this week!



Unsold Items Donated to Charity

Are distributed to help local families through our Charity Partner, A Place of Refuge Ministries. We have donation receipt for tax purposes just ask for one.



Presale Shopping

Friday, April 14
Helpers 40 or more hrs. | 9AM
Helpers 20 or more. | 9:30AM
Helpers 12 or more | 10AM
Helpers 4 or more | 10:30AM
Platinum Shoppers | 11AM
SELLERS & guest | 12PM
Prime Time | 2PM
Expectant Parents | 4PM
Community Groups | 6PM



Public Shopping

Saturday | 4/15 | 8AM-7PM Sunday | 4/16 | 8AM-6PM Monday | 4/17 i 10AM-6PM



Half Price Presale

Sunday | 4/16 | 6PM-9PM Bring as many guests as you would like. Kids are welcome.



Public Half Price Day

Monday | 4/17 | 10AM-5PM Free admission!



75% Donates Sale (Open to the Public)

Monday | 4/17 | 5PM-6PM



Seller Pick Up

Tuesday | 4/18 | 5PM-7PM



DO NOT ACCEPT

Due to safety concerns/risks, the following items are not accepted at any JBF Sales.



Masks



Incline Sleepers

Due to risk posed to infants, incline sleepers can no longer be accepted at Just Between Friends sales. A notice was provided by the CPSC on November 11, 2018 in which these sleepers were deemed unsafe after repeated incidents of infant suffocation.



Cribs made before June 28, 2011

All Cribs made before June 28, 2011 are no longer considered safe for infants—that includes all dropside cribs as they pose significant risks to infants. They cannot be sold or donated.

For cribs manufactured on or after June 28, 2011, a completed **Crib Waiver** is Required.



Crib Bumpers

All types of Crib Bumpers are no longer considered safe for cribs. These will not be accepted or sold at Just Between Friends Sales. You are welcome to sell the rest of the crib set.



ITEM LIMITS

MATERNITY CLOTHING



20

BOOKSNO COOKING BOOKS



NO LIMIT

SHOES
NO FLIP FLOPS



NO LIMIT

HATS
NO SUN HATS



10



ITEM LIMITS

SOCKSIncludes up to



20
Pairs

ART& CRAFTS






20

MOMMY MART





NO

ITEM LIMIT:

500 tags per Consignor

Helpers that help with sort Monday evening get to bring UNLIMITED items. (Except for above limits)

Tag means if you have three items together with 1 tag that is 1 tag.

Large items such as bikes, cribs, walkers, doll houses...etc, that does not count towards your item limit. You can bring UNLIMITED large items.

Consignor Guidance



WHAT TO SELL

ITEMS BY CATEGORY















Milwaukee County

MELINDAHERBERT@JBFSALE.COM FACEBOOK.COM/JBFMILWAUKEE



WHAT TO SELL CLOTHING

ALL SEASONS

Short and long-sleeved items: onesies, shirts, dresses





Leggings jeans shorts, skirts









All pajamas sleepers sleep sacks









Shoes, rain boots Crocs, sandals









Spring Jackets, coats sweatshirts, light sweaters accessories









Swimsuits lifejackets









All Helmets must be less then 5 years year old.

NO THANK YOU ITEMS

There are some items we know we cannot sell right now.

To those items, we say "no thank you" for NOW.

X Spring sale NO winter hats.X Fall sale NO sun hats.

X Spring sale NO winter boots.

X Fall sale NO Flip Flops.

MELINDAHERBERT@JBFSALE.COM | FACEBOOK.COM/JBFMILWAUKEE





WHAT TO SELL OTHER ITEMS

ALL YEAR

Safety First: All items must meet safety standards. Please check for recalls and be sure all safety straps are included.

Plates, cups, utensils







NEW nipples, pacifiers bottles with nipples removed







NO

stuffed animals unless they do something.



Soft infant toys WITH sound/rattle

Cribs, toddler-twin beds, bedrails, bassinets ... ALL baby equipment must bel less then 10 yaars old. Sticker should be attached on the item with the year.
























DVDs: Rated G, PG, PG-13 only







NO THANK YOU ITEMS

There are some items we know we cannot sell, no matter what the season due to safety concerns.

X formula

X food

X medicine

X USED nipples

X USED pacifiers

X USED underwear

X basic stuffed animals

X basic soft baby toys

X drop-side cribs

X crib bumpers

X baby wedges

X cookbooks

X adult self-help books

X R-rated DVDs


X adult content DVDs

X VHS tapes



WHAT TO SELL LARGE ITEMS

These items are a "YES!" at any of our sales (and they usually sell well)! Safety First: All items must meet safety standards. Please check for recalls and be sure all safety straps are included.



75% OF DONATES/HALF PRICE TAGS

MONDAY, APRIL 17 5PM-6PM

SHOP THE 75% OFF DONATE SALE.

ALL TAGS THAT ARE MARKED TO GO

HALF OFF AND BE DONATED WILL BE 75%

OFF.

If you wish to pick up your unsold items after you shop the 75% off sale you are welcome to do so. This is NOT mandatory! Let us know at the register as you are checking out if you wish to grab your items.

Please bring your photo ID along with you!!

We encourage everyone to take advantage of these great deals and getting your items early. If you plan to grab your items during this time no need to sign up for a pick up time.

IMPORTANT LINKS:

Pay your Consignor Fee, Schedule your Drop Off & Pick Up Time and Sign your Consignor Waiver:

https://www.eventbrite.com/e/seller-registration-jbf-milwaukee-county-spring-2023-tickets-528942801157

STARTING February 12th at 10am



MELINDA AND MELISSA

CONTACT US WITH QUESTIONS:

melindaherbert@jbfsale.com melissamonsoor@jbfsale.com

100% OF YOUR FIRST \$100



Shoppers Want to Buy YOUR Large Items!

Bring any 4 of these listed large items and you can earn 100% of your first \$100 sold.

To be eligible, at drop off show the employee your four items. Fill out our "100% of \$100" form. Your 4 items must be clean and compliant with our Safety & Recall standards.









STROLLER
CARSEAT
CRIB
PACK-N-PLAY
BASSINET
BEDSIDE SLEEPER
HIGH CHAIR

EXERSAUCER
BABY SWING
SIT IN JUMPAROO
MAMAROO
FULL SIZE PLAY KITCHEN
FULL SIZE OUTDOOR PLAY HOUSE

Items that do not qualify: umbrella stroller, booster car seats & bases, booster high chairs, clip on high chairs, portable high chair, doorway jumpers/swings, push walkers.



Seller Spring 2023 Schedule

APRIL 13 Consignor Drop-off |

4pm-7pm *By Appointment

APRIL 14 Selle

Regular Price Presale Friday
Sellers Shop 12pm-9pm
You and one guest (guest can
be any age) MUST Consign 50
or more items to shop the
presale.

APRIL 16

Consignor Half Price Presale 6PM-9PM (bring as many guests as you would like) Kids are welcome!! *Half Price on Items Tagged without Stars

APRIL 17

75% Off Sale 5pm-6pm

*Items Flagged for Donation & half price

Item Sort 6pm-10pm
If we are 90% or more done you can take your unsold items home with you.

APRIL 18

Finish Item Sort 10am-4pm

Consingor Pick UP 5pm-7pm

**Items not Picked up by 7pm will be donated



PLEASE TEXT US if you have any questions during the sale.
Melinda 1-414-243-4371
Melissa 1-414-736-9146

Milwankee (bounty

Spring SALE HOURS



Tresale Day!

Friday 4/14/2023 **PRESALE DAY**

(Tickets Required)

9:00 am

Helping 40 or more hrs.

9:30 am

Helping 20 or more hrs.

10:00am

Helping 12 or more hrs.

10:30am

Helping 4 or more hrs.

11:00am

PLATINUM SHOPPING

12:00 pm

SELLERS

2:00 pm

PRIME TIME

4:00 pm

Expectant Parents

6:00 pm - 9:00 pm

Community Presale (must qualify)

Public Opening Day!

SATURDAY 4/15/2023 OPEN TO THE PUBLIC

(Tickets Recommended)

8:00 am - 7:00 pm

Open to the Public \$3 entry fee or FREE with ticket!

SUNDAY 4/16/2023 OPEN TO THE PUBLIC

(Tickets Recommended)

8:00 am - 6:00 pm

SUNDAY 4/16/2023 50% OFF* PRESALE

Tickets Required

6:00 pm - 9:00 pm









Half Price Day!

MONDAY 4/17/2023

50% OFF* SALE

(Tickets Recommended)

10:00 am-6:00 pm

Open to the Public

*Items without a star on the tag are an ADDITIONAL 50% off!

MONDAY 4/17/2023 75% OFF* SALE

(Tickets Recommended)

5:00 pm - 6:00 pm

Open to the Public

*Items without a star & a D for donate on the tag are an ADDITIONAL 75% off!

